

## Welcome to JagTrax!

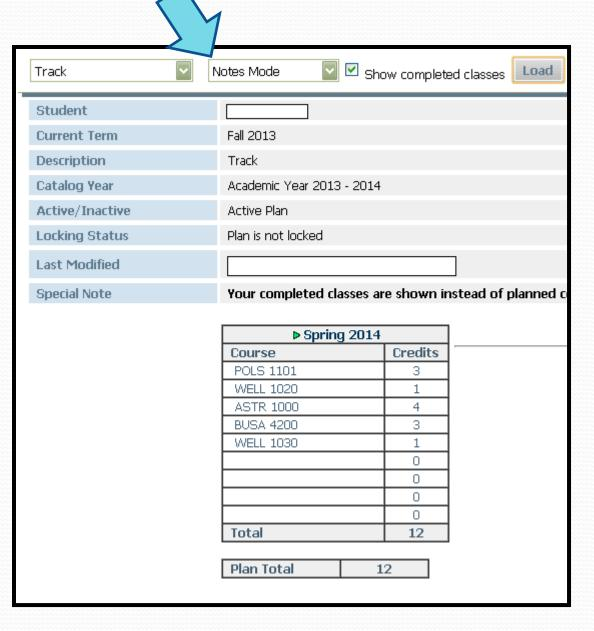
Student Audit Advising Features: The Planner & GPA Calculator



- The Planner allows creation of a long-term plan for degree completion and verifies that courses used will fulfill degree requirements.
- Changing your major and/or your concentration will delete your plan, and you'll have to make a new one with your advisor.
- **GPA Calculator** and **Term Calculator** are helpful GPA projection tools.

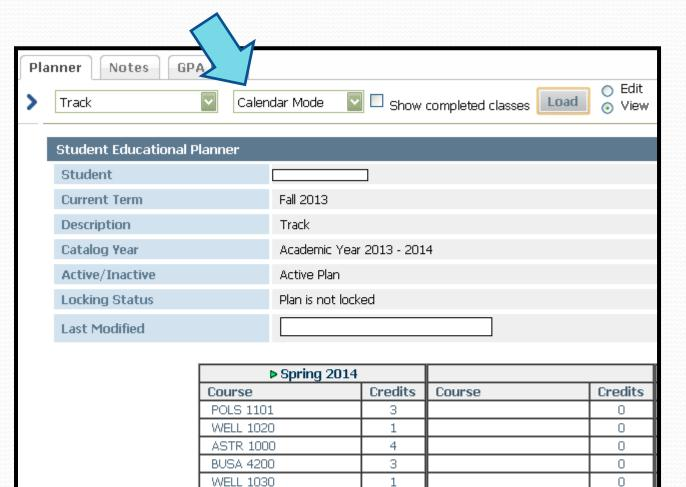


- There are two parts to your Planner:
  - The **Planner Worksheet**, which shows your original audit
  - The **Student Educational Planner**, where you can plan out new courses



There are three Planner views available for you to use.

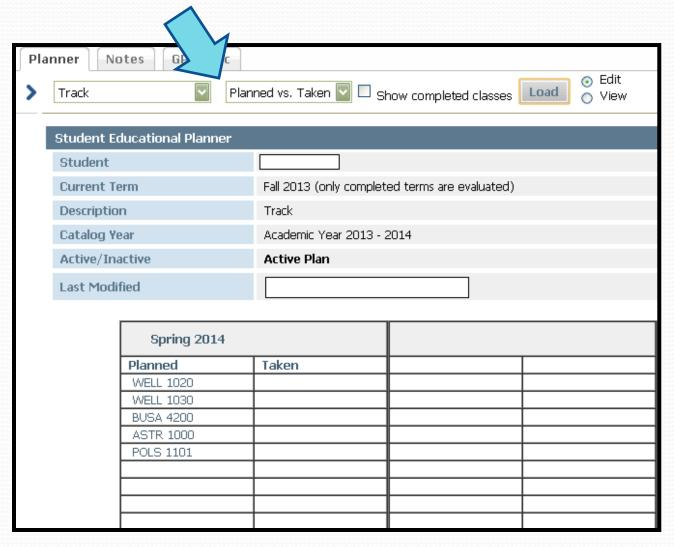
The **Notes** mode allows you to add advising notes for each Planner term.



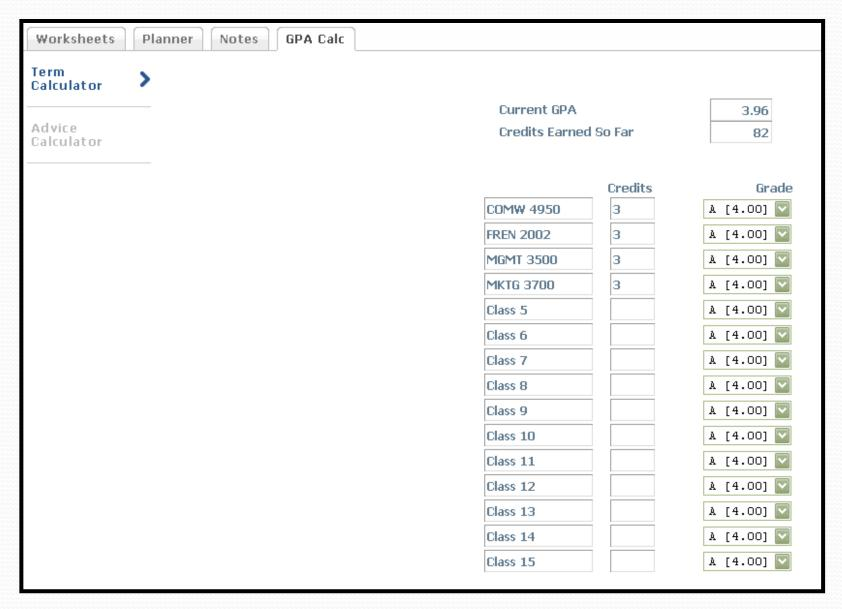
Total

Total

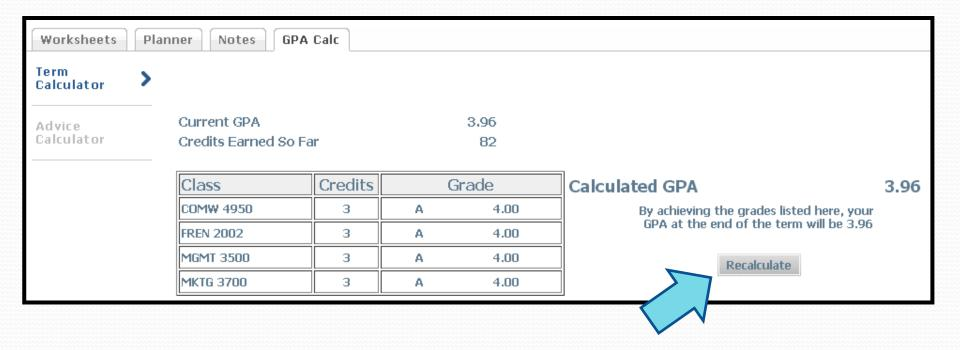
The Calendar mode is a more compact view of your courses, term by term.



- The Planned vs. Taken tab compares your planned classes to the ones you have actually taken.
- You can only view this mode after you've loaded a plan and attempted courses within it.



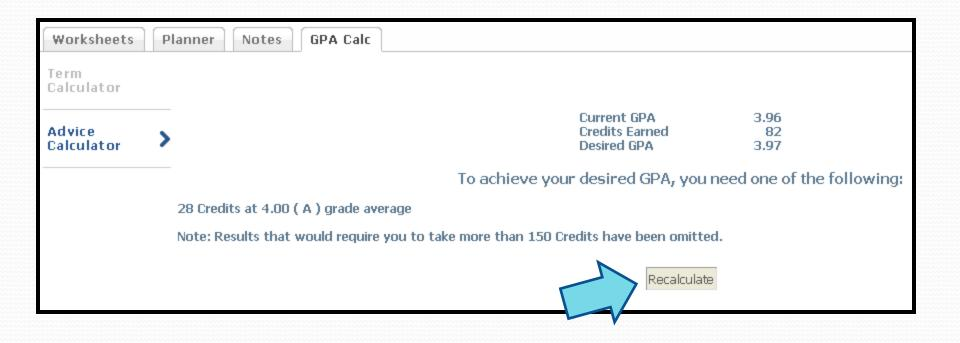
The **GPA Calc** tab lets you project your GPA by predicting your grades.



Once you click calculate, you will be taken to this screen. It displays what your GPA will be, if you receive the grades you predicted on the prior page. You can click **recalculate** to edit your predictions.



The **Advice Calculator** will show you what you have to do to reach your goal GPA. Click **calculate** once you've entered your desired GPA.



You can also select **recalculate** if the action plan is not to your liking.

## GRU



Questions, comments, or concerns about JagTrax can be directed to your advisor or the Registrar's Office in the basement of Fanning Hall.

Registrar's Office hours: Monday-Friday, 8 am to 5 pm Contact information: (706) 446-1430 or registrar@gru.edu